SPECIAL REPORT

A POSITION PAPER ON PHYSICAL & REHABILITATION MEDICINE PROGRAMMES IN POST-ACUTE SETTINGS

Union of European Medical Specialists Section of Physical & Rehabilitation Medicine (in conjunction with the European Society of Physical & Rehabilitation Medicine)

Anthony B. Ward, BSc, FRCPEd, FRCP¹, Christoph Gutenbrunner, MD, PhD², Alessandro Giustini, MD³, Alain Delarque, MD⁴, Veronika Fialka-Moser, MD, PhD⁵, Carlotte Kiekens, MD, PhD⁶, Mihai Berteanu, MD, PhD⁷ and Nicolas Christodoulou, MD, PhD⁸

From the ¹Past-President, UEMS Section of PRM, North Staffordshire Rehabilitation Medicine, Haywood Hospital, Stoke on Trent, United Kingdom, ²Past-President, Professional Practice Committee, UEMS Section of PRM, Department for Rehabilitation Medicine, Medizin Hochschule, Hannover, Germany, ³Past-President, European Society of PRM, Rehabilitation Hospital San Pancrazio - KosGroup Santo, Arco (Trento), Italy, ⁴Past-President, UEMS Section of PRM, Department de Médecine Physique et de Réadaptation, CHU Timone, Marseille, France, ⁵Past-President, UEMS Section of PRM, Universitäts Klinik für Physikalische Medizin und Rehabilitation, Allgemeines Krankenhaus der Stadt Wien, Vienna, Austria, ⁶Member, Professional Practice Committee, UEMS Section of PRM, Physical and Rehabilitation Medicine, UZ Leuven, Campus Pellenberg, Pellenberg, Belgium, ⁷President, Professional Practice Committee, UEMS Section of PRM, Department of Physical & Rehabilitation Medicine, University Hospital Elias, Bucharest, Romania and ⁸President, UEMS Section of PRM, European University Cyprus, School of Sciences, Nicosia, Cyprus

Physical & Rehabilitation Medicine (PRM) programmes in post-acute settings cover interventions for the rehabilitation of people with a variety of disabling health conditions. The setting of the intervention is more important than the timing and these programmes can be carried out in a variety of facilities. This paper describes the role of PRM services and of PRM specialists in delivering rehabilitation programmes to people, who have initially been admitted to hospital. The emphasis is on improving patients' activities and addressing participation issues. PRM programmes in post-acute settings provide a range of treatments and have a major influence in the long-term on the pace and extent of return of function and recovery from ill-health. This paper will define the meaning of post-acute settings and will describe the patient's journey through the post-acute setting. In particular, it addresses the standards of care across Europe that patients should expect.

This paper also examines the general principles of funding such programmes within the context of different health care systems across Europe. Coordinated care improves outcomes and economic profiles for both payers and providers of services.

This paper describes the value of PRM interventions and PRM specialist-led teams in promoting better outcomes for people with disabilities with complex needs.

Key words: rehabilitation; post acute settings; physical & rehabilitation medicine programmes; clinical pathways.

J Rehabil Med 2012; 44: 289-298

Correspondence address: Professor Anthony B Ward, North Staffordshire Rehabilitation Centre, Haywood Hospital, High Lane, Burslem, Stoke on Trent, ST6 7AG, United Kingdom. E-mail: anthony@bward2.freeserve.co.uk

Submitted November 7, 2011; accepted February 21, 2012

INTRODUCTION

This paper describes a person's rehabilitation experience in Physical & Rehabilitation Medicine (PRM) programmes following illness or injury. Dealing with patients during the early phase following admission to hospital has already been described (1) and this document covers a range of PRM programmes in post-acute settings. This is in the context of great changes in health care both at European and at national levels. It is thus important to describe what PRM is, what it can offer, how it can best provide its services and expertise and what standards of service delivery and specialist training should be demanded from the public. The scope of services have been taken from several national documents, such as the Royal College of Physicians of London Working Party Report, "Rehabilitation Medicine, 2011 and Beyond" (2). This will be updated in data obtained from the Italian National Plan for Rehabilitation, 2011 (3). It should also be stated that there is a good body of evidence in the literature to show the effectiveness and cost-efficiency of coordinated multidisciplinary rehabilitation, in which PRM specialists work. These are described in the Royal College of Physicians report (2) and the raw evidence has not been duplicated for this paper.

PRM programmes in post-acute settings provide more than just a follow on from those in acute settings. They also set up systems for picking up the needs of people living in the community and have a variety of aims, which will be discussed below. This paper will describe the concepts of PRM interventions for a variety of health conditions within the context of the different national and regional health settings. It will also address the needs of a person with a disability resulting from an acquired health condition, so that he or she may respond to a PRM programme in post acute settings to assist in his or

© 2012 The Authors. doi: 10.2340/16501977-0960

Journal Compilation © 2012 Foundation of Rehabilitation Information. ISSN 1650-1977

her rehabilitation. The context of the paper relates more the setting of the PRM programme and what goes into it rather than its input at a certain phase of a health condition. It also shows that PRM is a vibrant specialty, through which doctors can positively contribute to a person's rehabilitation, but can also ensure higher quality care through specialist multi-professional interventions (3). The UEMS Section of PRM highlights that, within the challenges that face health services, people with disabilities have, through good standards of PRM care, a better chance, not only of survival, but also of an active participation in society. Its publications can be accessed through its website (www.euro-prm.org) (4–16). The purpose of this paper is to highlight the change in PRM services that are relevant for patients who are leaving acute hospitals earlier and are, as a result, more sick than before.

DEFINITIONS

Using a systematic approach to PRM service delivery (4) (Fig. 1), one may see the relationship between disease (through ICD), function (through ICF), interventions (through services and health interventions) and the classification of health accounts in the post acute setting.

Post-acute PRM programmes are perhaps best classified according to the referral pattern of the patient. A common route of entry is through a patient's transfer from an acute setting, such as a hospital. Rehabilitation in post-acute settings is not necessarily an inpatient activity, but most programmes start when patients are still in hospital. Patients are most commonly treated in stand-alone rehabilitation facilities or in ambulatory facilities in PRM departments. Both cover the same issues as many aspects of PRM in acute settings, but are different in both time and in situation, in which the whole range rehabilitation activities is covered from addressing impairments, promoting patients' activities and facilitating their participation in society with the context of the personal and environmental factors (15).

Rehabilitation in post-acute settings is governed by both the setting and activity. The timing and intensity of treatment and the focus on the achievement of short-term goals are important,

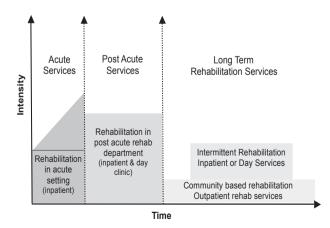


Fig. 1. Services of PRM within the framework of the WHO services matrix (6) (from Ref 6). Published from ref 6 with permission.

but should be included as part of the continuum of the rehabilitation process. It is not really governed by the location of physical setting, which can be various, but in the context of this paper, it is in a setting under the clinical governance of a PRM team. The definition of PRM programmes in post acute settings concerns activities that start when the patient is medically stable and no longer requires to be in an acute hospital. This is usually within the first month after a patient's acute admission for illness or injury, but may be longer in very severely injured patients following acquired brain injury (2). The patient's journey after a variable time would then lead on a longer term PRM programme, if required, which essentially cover activities taking place in the community. The patients' needs and the availability of treatment facilities and professional activity should control the intensity of the PRM programmes (16-19). The establishment of a specialised rehabilitation plan is thus crucial.

Patients enter a programme of goal-oriented multi-professional rehabilitation under the responsibility of a PRM specialist, which can result in greater gains through the interaction of the professionals' involved than that of the sum of the individual components (10, 20). A core team exists (see below), with whom the PRM specialist works in close proximity and its composition of professionals will depend upon the activities of the service (2). There is also a more extended team of professionals, whose input is invited for specific aspects of the rehabilitation plan. These may include among others, clinical engineers, wheelchair technicians, dietitians, etc.

POINT OF ENTRY IN TO POST-ACUTE PHYSICAL & REHABILITATION MEDICINE PROGRAMMES

The point of entry into an appropriate post-acute PRM programme depends not only on the location of the PRM service and its relationship to acute facilities, but also on its clinical activities (see below). A number of models and options were described in the paper on PRM in acute settings (1) and these are relevant to referrals from hospital inpatients. The majority of patients will have a period of inpatient treatment as part of their post acute PRM provision, but others, who are safe and able to return home, may be able to participate in this in ambulatory or community settings (21).

WHY ARE SPECIALIST PHYSICAL & REHABILITATION MEDICINE PROGRAMMES REQUIRED?

It is recognised that people with more complex needs need specialist services (22). Specialist rehabilitation services should be planned and delivered through co-ordinated networks to work both in hospital and the community to support local rehabilitation and care support teams. For example, the British Society of Rehabilitation Medicine (BSRM) standards (23,24) recommend that there should be a local specialist rehabilitation service led by a minimum of 6.0 whole time equivalents (WTE) trained specialists in PRM per million population, including 3.6 WTE for district specialist inpatient rehabilitation services and their associated out-reach activities and 2.4 WTE for specialist community rehabilitation services.

A small number of people have very complex needs, and require a higher level of highly specialised PRM care (e.g. postacute spinal cord injury patients or those with neuropsychiatric problems following brain injury). A larger number of people also require specialist rehabilitation in similar settings, but in less specialised units for conditions, such as some musculoskeletal trauma and problems. Very highly trained rehabilitation professionals are actually in short supply and it is not feasible or economical to duplicate these high cost/low volume services in every locality (2). Therefore, a 'hub and spoke' arrangement can exist, whereby patients are placed in the appropriate service for their needs over a defined geographical area. This requires the cooperation of health payers because the eventual pathway into longer term rehabilitation will require comprehensive arrangements to ensure that people with disabilities do not lose the gains they have made in rehabilitation, once they move out of the post-acute setting. In addition, the best way to define costs is by providing costing data on a day-by-day per person basis using the agreed measures of complexity and outcome (25, 26). Fig. 2 highlights the complexity of conditions and the relevant recommended provision for PRM services. The cost of PRM programmes invites a consideration of healthcare tariffs and these are being developed for specialist neurological rehabilitation services (26). The rationale and development of a case-mix model is based on the fact that patients with complex needs incur higher treatment costs and that fair payment should be weighted in proportion to costs of providing that treatment. Case complexity can be measured by the Rehabilitation Complexity Scale and five bands have been described (26, 27).

Tertiary 'specialised' rehabilitation services are high cost/ low volume services, which provide for people with highly complex rehabilitation needs that are beyond the scope of their local and district specialist services. These are normally provided in co-ordinated service networks through collaborative (specialised) commissioning arrangements. Local specialist PRM services are led or supported by PRM specialist, working both in hospital and the community setting. The specialist multi-professional rehabilitation team provides advice and

Service Commissioning for

National Heath Systems

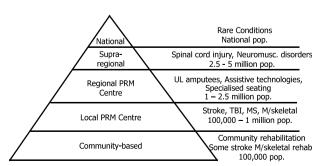


Fig. 2. Service Commissioning for PRM services (2, 26).

support for local general rehabilitation teams. In addition, some local services specialise in certain conditions, e.g. motor neurone disease and provide highly complex specialist expertise and management. These anomalies demonstrate a diverse pattern of rehabilitation service development with many interesting and expert community services developing. Providing the formula for funding to support these developments requires a dialogue between the PRM specialists and the payers/commissioners, but many cases are high cost and inevitably require longer lengths of stay. It is thus necessary to make the argument in terms of cost efficiency. In the UK, the argument has been highly persuasive in achieving funding of these services, as investing in rehabilitation is offset many times by long-term savings in the cost of care (28, 29).

Example of PRM practice:

Following a bomb blast a 19-year-old soldier receives a right above-knee amputation. PRM assessment identifies impairments such as limb loss, pain, a previously unsuspected moderate brain injury, unilateral deafness and posttraumatic stress; limitations in activities such as walking, sleeping, concentrating; and restrictions in participation including fulfilment of military and family roles. Outcome is enhanced by alterations in the environment beginning with the provision of a prosthesis, specialist treatment for the brain injury and stress-related symptoms, and should eventually include adjustments made for the process of re-employment with access to vocational rehabilitation services. Continued attention to his social environment, including his family life and relationships with others in his unit), and to the bereavement aspects of his situation is also a crucial aspect of his rehabilitation.

ELIGIBILITY, ADMISSION AND DISCHARGE CRITERIA (24–26, 30)

Admission

PRM specialists admit patients to these specialised programmes when they require the activity of a trained specialist multi-professional team. Comprehensive ICF core sets for patients entering PRM programmes in post-acute settings have been described and validated (31–34). The entry criteria are governed by (*i*) the facilities of the centre, (*ii*) the competences, skills and interests of the professionals within the team and by (*iii*) the local health care needs. They thus vary from centre to centre, but essentially are as follows:

Patients who:

- ideally are medically stable and are fit to participate in a PRM programme;
- will benefit from the activities of a multidisciplinary PRM team and require, for inpatient programmes, the input of more than two professionals within the team;
- · have defined goals for their rehabilitation; and
- understand and are motivated to participate in a goal-oriented rehabilitation programme or have the potential to do so.

It is difficult to describe exclusion criteria in this paper, as each centre needs to define their own depending on their assets and on the availability of alternative services. They become clear, if there are robust criteria for accepting patients to a PRM programme and a centre needs to inform referring clinicians of what other services are available and where. It is possible that some people are not yet ready to enter a programme in a post-acute setting and it is necessary for the PRM team to develop a system of reviewing these patients to identify their eligibility at a later date, e.g. a person in coma following a very severe brain injury, who may respond at a later date. Certain programmes are dedicated to particular pathologies, e.g. stroke, limb loss, etc., but they are also part of a global PRM approach to managing people with complex needs (2, 35).

Discharge

Moving out of PRM programmes in post-acute settings to those in longer term settings should be seen as a continuum. Where this involves a change from an inpatient setting to one in the community, discharge plans will create the further needs of the patient and a discharge process should be in place. As PRM programmes (no matter what the setting) involve goal setting, achieving the relevant goals for that part of the rehabilitation process will dictate where that is best carried out. Goals are negotiated with patient and their relatives and thus their agreement is an important part of finding the right setting to meet their needs. Fig. 3 highlights the clinical pathway for a patient going through the range of PRM settings.

KEY ROLES AND SKILLS OF THE PHYSICAL AND REHABILITATION MEDICINE SPECIALIST

The core roles of PRM specialists include the diagnosis and medical management of conditions causing complex disability (2, 36, 37). These are given in Appendix I, but one of the PRM physician's key contributions to the work of the multi-professional rehabilitation team is to provide a holistic

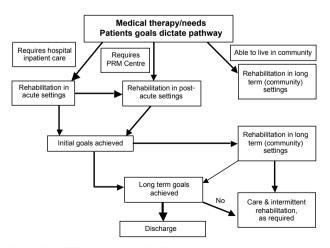


Fig. 3. Rehabilitation pathway (5, 30).

description of the patient's situation from both a medical and a non-medical point of view, thus helping individuals and families to identify abilities, resources and possibilities as well as illness, disability and problems.

Disabilities can almost always be made more severe by omissions or ill-considered actions, and prevention is a fundamental principle of PRM. In many situations, a PRM specialist can make a vital contribution through anticipation and prevention of physical, psychological and social complications, based on knowledge of a condition's natural history and prognosis. The range and value of 9 aspects of a PRM specialist in the team is highlighted in Appendix I. Examples of the tasks and skills entailed are also given (2, 36, 37). The addition of a PRM specialist may be seen as expensive, but his or her training and contribution to the treatment programme do confer to teams a range of skills that is unique to them among other PRM service team members. In addition to medical investigation and treatment, some of the important contributions that the PRM specialist can bring to the team are (2):

- a) Confirmation or refutation of diagnosis (the longer time scale of rehabilitation afford greater opportunity for observation over time and new diagnoses often become apparent over that period).
- b)Prognostication the PRM specialist's knowledge of pathology through his/her training is invariably greater than that found among nursing and other health professional staff. The PRM specialist has thus a greater understanding of the expected course of a condition especially in the context of progressive disease, cancers etc. This is critical for forward planning of the rehabilitation programme.
- c) The PRM specialist is comprehensively trained in communication, whether this concerns policy planning at service level, leading a multi-professional team or giving information to patients and relatives, such as breaking bad news etc.
- d)Leading on service development and the negotiation of funding for established and new treatment strategies.
- e) Team leadership and the responsibility for the conduct of service activities.

THE SCOPE OF PHYSICAL AND REHABILITATION MEDICINE PRACTICE

Physical and Rehabilitation Medicine specialists apply their medical rehabilitation interventions as appropriate throughout all phases of the rehabilitation process. The medical conditions treated come into 4 groups; sudden onset conditions, intermittent conditions, progressive conditions and stable conditions (Table I) (22, 31). These present to specialists in PRM in post-acute settings, as they are determined by need rather than by diagnosis. People with longer term conditions experience changing needs and PRM makes a contribution when changing needs call for medical reassessment and co-ordinated rehabilitative responses.

RELATIONS/LIAISON WITH OTHER SERVICES

One aspect of a PRM programme in a post-acute setting is the relationship with the services referring patients in and those

A position paper on PRM in post-acute settings 293

Table I. Range of conditions

Sudden onset conditions	E.g. brain or spinal cord injury, where a catastrophic onset is followed by a variable degree of recovery.
Intermittent conditions	E.g. relapsing remitting multiple sclerosis, where the condition itself may fluctuate, although the problem of unpredictability is ever-present.
Progressive conditions	Impairments and disability gradually increase over a timescale, which may vary from a few months (in the case of rapidly progressive conditions) to many years (e.g. in secondary progressive multiple sclerosis or Parkinson's disease).
Stable conditions	E.g. cerebral palsy or post-polio, where the condition itself is often static, but the additional effects of degenerative and other changes may be superimposed over time, producing new disability and new rehabilitation needs.

who will continue the healthcare or rehabilitation process thereafter. It is thus important that specialists in PRM build up a network of cooperation with other medical disciplines, with whom they work, as well as therapists and nurses. This allows better working during the rehabilitation process, but developing close relationships with primary care teams of general practitioners and community therapists and nurses ensures that treatments can continue following discharge from the PRM centre and that patients and families can maintain their skill levels and activities. Table II highlights the interactions between members of the PRM team and other medical disciplines and services (2, 5, 21, 36–40).

CLINICAL CONDITIONS SERVED BY PHYSICAL AND REHABILITATION MEDICINE

The range of this widely based medical specialty is shown in Appendix II. Its practice depends on the facilities available and the expertise/background of the professionals involved in service delivery. Each UEMS member state also has different requirements and the specialty's field of competence has been described (17). Appendix III give a brief overview of the areas of practice in PRM and some examples of conditions seen by PRM consultants.

OUTCOMES AND MEASUREMENT OF THE IMPACT OF PHYSICAL & REHABILITATION MEDICINE SERVICES

It is difficult to recommend the outcome criteria for PRM services or ideal measurements, as they will obviously be specific to the health care environment, to the activity of the provider unit and to the patients' individual goals. Rehabilitation research is well advanced in the systematic recording of functional outcomes. Standard outcomes in post-acute settings are aligned to functional determinants, as described in the WHO's International Classification of Functioning, Disability and Health (41). In trying to justify the higher cost specialist services, there is now a hierarchical dataset of 3 inter-related standardized global disability measures ranging from the Barthel Index of Activities of Daily Living (42) for the lower cost high volume services to the Functional Independence Measure (FIM) (43) and then on to FIM and FAM (Functional Assessment Measure) (44) for the higher cost inpatient specialist services associated with brain injury rehabilitation. Currently, there is work going on in several countries in using the Barthel Index as a common tool for all services, but adopting the other two to reflect the nature of greater intervention complexity. A basket of commonly approved measures has been created, from which individual services could chose the appropriate item for their particular service model or user group. It is not within the remit of this paper to go into outcome measures in great detail, but to mention the importance for defining individual rehabilitation goals for each patient. Goal attainment should be recorded for each patient and there are several ways of building this into an evaluation of outcome within the framework of collecting standardized measures as well. This has already been applied in the several countries for PRM programmes among people with neurological conditions, but can equally apply to other health conditions, given their specialist nature (45-49).

COSTS OF PHYSICAL & REHABILITATION MEDICINE SERVICES IN POST-ACUTE SETTINGS

Costs differ according to the facilities provided, but the cost of the PRM team is the important feature in PRM programmes in post-acute settings. They are also difficult to equate over

Table II. Admission and discharge liaison (21, 23)

Liaison	Medical specialists/ Professionals involved	Systems required
Referrals in	PRM specialist in acute setting Acute care physicians, (e.g. neurologist and others) Acute care surgeons (e.g. neuro and orthopaedic surgeons) Psychiatrists	Direct from PRM service in acute setting Establishment of referral team, e.g. rehabilitation coordinator, specialist nurse, PRM specialist (see similar system for rehabilitation specialist in acute settings)
Liaison out	Primary care team (general practitioner) care services, institutional care (nursing homes, etc.) Vocational and employment services Other health services	PRM services including Resettlement officer/service Occupational therapy, rehabilitation engineering, etc. PRM services including vocational and occupational therapists Depending on individual service facilities

the different healthcare systems throughout Europe, but a recent UK cost analysis of specialist inpatient services for neurologically compromised patients showed that any expected variations in cost are largely due to differences in staff costs (50). Staff pay made up 66% of total costs and, therefore, a projection of 150% for total staff costs over those of standard inpatient services provides a reasonable estimate of the total costs of a unit. Children's services were almost twice that (51). Why should payers/commissioners of health care pay for PRM programmes as opposed to non-specialist rehabilitation? There are several reasons, but the most important is that a PRM team treating people with complex needs due to a disabling health condition is the most efficient way of bringing together all the required services to allow better outcomes in terms of functional activity and participation in society (2). The costs of care for these people is great with overall mean first-year charges for spinal cord injured patients of US\$523,089 and mean annual charges over the remainder of life were US\$79,759 (2009 data) (52). Similar costs were reported in Belgium (53), but there is good evidence that coordinated PRM programmes can substantially reduce these and justify their activities (2, 53).

STANDARDS OF PRACTICE

Standards of rehabilitation practice and PRM practice have been published in many countries, but are written in their local languages (46-49). An example of one, published by the British Society of Rehabilitation Medicine is shown in Appendix IV (54). Mapping of services to ensure that practice standards are maintained is important and the current work of the specialty is focused on this (54, 55). Finally, research must be embedded into service designs to allow the development of PRM to respond to changing patient and societal needs. The UEMS Section has described the standards, to which specialists in PRM work and the extent of their competencies and work (4). In addition, there is a need to address treatment pathways for people not considered eligible for admission to a PRM programme in post acute settings. Care pathways for them have been described in several countries, but reference is given to some of those in France, Italy and the UK (2, 46, 56-58).

ACKNOWLEDGEMENTS

Other Members of UEMS Section of PRM Professional Practice Committee

T. Bender (HU), K. Borg (SE), H. Damjan (SI), R. Frischnecht (CH), E. Ilieva (BG), A. Kriscunias (LT), L. Krohn (DK), E. Kyllonen (FI), A. Luckmann (EE), J. McElligott (IR), V. Neumann (UK), A. Oral (TK), F. Parada Pereira (PL), K. Sekely-Kauzlaric (CR), J. Stanghelle (NO), K. Stibrant Sunnerhagen (SE), G. Stucki (CH), P. Takac (SK), P. Tederko (PL), V.R. Tuulik-Leisi (EE), M. Tzara (GR), E. Varela Donoso (ES), A. Vetras (LV), J. Votava (CZ), D. Wever (NL). M. Zampolini (IT).

REFERENCES

 Ward AB, Gutenbrunner C, Damjan H, Giustini A, Delarque A. A position paper on Physical & Rehabilitation Medicine in acute Settings. J Rehabil Med 2010; 42: 417–424.

- Report of a Working Party of the Royal College of Physicians of London (Chairs: Collin C, Ward AB). "Rehabilitation Medicine, 2011 and Beyond". London 2010. Royal College of Physicians of London.
- 3. 'Piano Nazionale di Indirizzo per la Riabilitazione'. Italian Republic 'Official Bulletin' no. 50–S.O. no. 60 – 2 March 2011. Available from: http://www.sanita.it.
- Gutenbrunner C, Lemoine F, Yelnik A, Joseph PA, de Korvin G, Neumann V, et al. The field of competence in Physical and Rehabilitation Medicine. Ann Phys Rehabil Med 2011; 54: 298–318.
- McElligott J, Carroll A, Morgan J, Macdonnell C, Neumann V, Gutenbrunner C, et al. European models of multidisciplinary rehabilitation services for traumatic brain injury. Am J Phys Med Rehabil 2011; 90: 74–78.
- 6. Gutenbrunner C, Neumann V, Lemoine F, Delarque A. Describing and developing the field of competence in Physical and Rehabilitation Medicine (PRM) in Europe – preface to a series of papers published by the Professional Practice Committee of the PRM section of the Union of European Medical Specialists (UEMS). Ann Phys Rehabil Med 2010; 53: 593–597.
- De Korvin G, Quittan M, Juocevicius A, Lejeune T, Lains J, McElligott J, et al. European accreditation of programmes of care in physical and rehabilitation medicine. Goals, pilot phase, new procedure. Ann Phys Rehabil Med 2010; 53: 352–368.
- Delarque A, Franchignoni F, Giustini A, Lankhorst G. European Physical and Rehabilitation Medicine, three years after the White Book. Eur J Phys Rehabil Med 2010; 46: 1–4.
- 9. Delarque A, Franchignoni F, Giustini A, Lankhorst G. European Physical and Rehabilitation Medicine, three years after the White Book. J Rehabil Med 2010; 42: 1–3.
- Neumann V, Gutenbrunner C, Fialka-Moser V, Christodoulou N, Varela E, Giustini A, Delarque A. Interdisciplinary team working in physical and rehabilitation medicine. J Rehabil Med 2010; 42: 4–8.
- Delarque A, Michail X, Christodoulou N. The action plan of the UEMS Physical and Rehabilitation Medicine Section and Board 2008–2010. Eur J Phys Rehabil Med 2009; 45: 265–270.
- Viton JM, Franchignoni F, Vanderstraeten G, Michail X, Delarque A. Action plan of the Physical and Rehabilitation Medicine Board. Eur J Phys Rehabil Med 2009; 45: 271–274.
- Gutenbrunner A, Delarque A. Action plan of the Professional Practice Committee-UEMS Physical and Rehabilitation Medicine Section: description and development of our field of competence. Eur J Phys Rehabil Med 2009; 45: 275–280.
- Krokowski G de K, Sjolund B, Quittan M, Kullmann L, Juocevicius A, Lejeune T, et al. Action Plan of the Clinical Affairs Committee –UEMS Physical and Rehabilitation Medicine Section: quality of care. Eur J Phys Rehabil Med 2009; 45: 281–287.
- Stucki G, Melvin J. The International Classification of Functioning, Disability and Health: a unifying model for the conceptual description of Physical and Rehabilitation Medicine. J Rehabil Med 2007; 39: 278–285.
- 16. Shiel A, Burn J P, Henry D, Clark J, Wilson B A, Burnett M E, et al. The effects of increased rehabilitation therapy after brain injury: results of a prospective controlled trial. Clin Rehabil 2001; 15: 501–514.
- Sandhaug M, Andelic N, Vatne A, Seiler S, Mygland A. Functional level during sub-acute rehabilitation after traumatic brain injury: course and predictors of outcome. Brain Injury 2010; 24: 740–747.
- Bade MJ, Stevens-Lapsley JE. Early high-intensity rehabilitation following total knee arthroplasty improves outcomes. J Orthop Sports Phys Ther 2011; 41: 932–941.
- Teasell R, Bitensky J, Salter K, Bayona N, Nestor A. The role of timing and intensity of rehabilitation therapies. Top Stroke Rehabil 2005; 12: 46–57.
- Barnes MP, Ward AB. Rehabilitation teamwork. Textbook of Rehabilitation Medicine. ISBN 0 19 262805 4. Oxford: Oxford Medical Publications; 2000.

- Ward AB, Houston A. Advice to Purchasers. Report of the British Society of Rehabilitation Medicine. London: British Society of Rehabilitation Medicine; 1993.
- Turner-Stokes L, Whitworth, D. The National Service Framework for Long Term Conditions: the challenges ahead. Clin Med 2005: 5: 203–206.
- BSRM Standards for Rehabilitation Services Mapped on to the National Service Framework for Long-Term Conditions. ISBN: 978-0-9540879-8-2. London: British Society of Rehabilitation Medicine; 2009.
- 24. Report of a Working Party of the Royal College of Physicians of London. Rehabilitation following acquired brain injury: national clinical guidelines. London: Royal College of Physicians of London; 2010.
- Department of Health. Specialised services national definition set, 3rd Edn. London: Department of Health. TSO; 2009.
- Turner-Stokes L, Sutch S, Dredge R. Healthcare tariffs for specialist inpatient neurorehabilitation services: rationale and development of a UK casemix and costing methodology. Clin Rehabil 2012; 26: 264–279.
- Turner-Stokes L, Disler R, Williams H. The Rehabilitation Complexity Scale: a simple, practical tool to identify 'complex specialised' services in neurological rehabilitation. Clin Med 2007; 7: 593–599.
- Turner-Stokes L, Paul, S, Williams H. Efficiency of specialist rehabilitation in reducing dependency and costs of continuing care for adults with complex acquired brain injuries. J Neurol Neurosurg Psychiatry 2006; 77: 634–639.
- Turner-Stokes L. Cost-efficiency of longer stay rehabilitation programmes: Can they provide value for money? Brain Injury 2007; 21: 1015–1021.
- Turner Stokes L, Ward AB. Implementation of clinical governance in Rehabilitation Medicine. Clin Rehabil 2002; 16 Suppl 1: 9–11.
- National service framework for long term conditions. Department of Health. London: TSO; 2005.
- Grill E, Strobl R, Miller M, Quittan M, Kostanjsek N, Stucki G, ICF core sets for early post-acute rehabilitation facilities. J Rehabil Med 2011; 43: 1131–1138.
- 33. Miller M, Stier-Jarmer M, Quittan M, Strobl R, Stucki G, Grill E. Validation of the comprehensive ICF core sets for patients in early post-acute rehabilitation facilities. J Rehabil Med 2011; 43: 102–112.
- Lohmann S, Decker J, Müller M, Strobl R, Grill E. The ICF forms a useful framework for classifying individual patient goals in postacute rehabilitation. J rehabil Med 2011; 43: 151–155.
- National stroke rehabilitation programme. Department of Health. 2011. Paris. Available from: http://www.sante.gouv.fr/documentation,3919.html).
- Gutenbrunner C, Ward AB, Chamberlain MA. The White Book on Physical & Rehabilitation Medicine. J Rehabil Med 2007; Suppl 45: S1–S75.
- Gutenbrunner C, Ward AB, Chamberlain MA. The White Book on Physical & Rehabilitation Medicine. Europa Physico Medica 2006; 40: 287–333.
- Neumann V, Gutenbrunner C, Fialka-Moser V, Christodoulou N, Varela E, Giustini A, Delarque A. Interdisciplinary team working in physical and rehabilitation medicine. J Rehabil Med 2010; 42: 4–8.
- Cannon S, Roffe C, Christie L, Ward A, Bland M. Audit of Stroke Management. Journal of Integrated Care Pathways. 2002; 5 Suppl 1: 2.

- 40. Grill E, Joisten S, Swoboda W, Stucki G. Early-stage impairments and limitations of functioning from the geriatric ICF core set as determinants of independent living in older patients after discharge from post-acute rehabilitation. J Rehabil Med 2007; 39: 591–597.
- International Classification of Functioning, Disability and Health. World Health Organisation. Geneva; 2001.
- Mahoney FI, Barthel DW. Functional evaluation: the Barthel Index. Md State Med J 1965; 14: 61–65.
- 43. Keith R A, Granger C V, Hamilton B B, Sherwin FS. The functional independence measure: a new tool for rehabilitation. Adv Clin Rehabil 1987; 1: 6–18.
- Turner-Stokes L, Nyein K, Turner-Stokes T, Gatehouse C. The UK FIM+FAM: development and evaluation. Clin Rehabil 1999; 13: 277–287.
- 45. Turner-Stokes L. Effectiveness of rehabilitation. Clin Rehabil 1999; 13 Suppl: 3–6.
- National Rehabilitation Guidelines –Italian National Health Service. Ministry of Health Official Bulletin, Rome, June 1998.
- 47. FEDMER. Charte MPR, signée le 15 octobre 1999 à Angers par les composantes de la Fedmer. 1999; Site du SYFMER. Available from: http://www.syfmer.org/referentiel/qualite_mpr/chartefedmer. htm. Consulté le 01/06/2009.
- 48. FEDMER and Groupe-Rhône-Alpes. Critères de prise en charge en médecine physique et de réadaptation. 2005; Site Internet du SYFMER. Available from: http://www.syfmer.org/referentiel/ orientation mpr/orientation mpr.htm. Consulté le 01/06/2009.
- 49. Circulaire DHOS/SDO/01/DGS/SD5D/DGAS/PHAN/3 B no. 2004-280 du 18 juin 2004 relative à la filière de prise en charge sanitaire, médico-sociale et sociale des traumatisés crânio-cérébraux et des traumatisés médullaires. Available from: http://www. sante-sports.gouv.fr/fichiers/bo/2004/04-26/a0261926.htm.
- Turner-Stokes L, Bill A, Dredge R. A cost analysis of specialist inpatient neuro-rehabilitation services in the UK. Clin Rehabil 2012; 26: 256–263.
- Turner-Stokes L, Williams H, Abraham R, Duckett S. Clinical standards for inpatient specialist rehabilitation services in the UK. Clin Rehabil 2000; 14: 468–480.
- De Vivo MJ, Chen Y, Mennemeyer ST, Deutsch A. Costs of care following spinal cord injury. Topics in Spinal Cord Injury Rehabilitation 2011; 16: 1–9.
- 53. Kiekens C, Van Rie KMC, Peers KHE, Lysens RJ. Cost of rehabilitation care in traumatic and nontraumatic spinal cord injury in a European context. Topics in Spinal Cord Injury Rehabilitation 2011; 16: 43–52.
- 54. BSRM Standards for Rehabilitation Services Mapped on to the National Service Framework for Long-Term Conditions. British Society of Rehabilitation Medicine. London; 2009.
- Moslavac, S. Croatian Society of PRM and UEMS PRM Section and Board agreement. Ann Phys Rehabil Med 2010; 53: 451–453.
- 56. Ribinik P, Calmels P, Barrois B, Le Moine F, Yelnik AP. Physical and rehabilitation medicine (PRM) care pathways: "Patients after rotator cuff tear surgery". Ann Phys Rehabil Med 2011; 54: 496–500.
- 57. Calmels P, Ribinik P, Barrois B, Le Moine F, Yelnik AP. Physical and rehabilitation medicine (PRM) care pathways: "Patients after knee ligament surgery". Ann Phys Rehabil Med 2011; 54: 501–505.
- Yelnik AP, Schnitzler A, Pradat-Diehl P, Sengler J, Devailly JP, Dehail P, et al. Physical and rehabilitation medicine (PRM) care pathways: "Stroke patients". Ann Phys Rehabil Med 2011; 54: 506–518.

296	<i>A</i> . <i>B</i> .	Ward	et al.

Role	Tasks	Skills	Examples of problems addressed
Diagnosis & prognosis	Diagnosing pathology, identifying impairment and assessing prognosis	Generic and specialist clinical skills	Identifying opportunities for interventions Meeting information needs of patients and team members
Risk assessment	Identifying and managing risks	Understanding disease progression Managing uncertainty Education and negotiation	Accidents Pressure sores Contractures Malnutrition Relationship breakdow
Medical management	Analysis of impairments in relation to disabilities	Treatment of problems, e.g. pain, spasticity, respiratory failure, incontinence, disorders of mood and behaviour, plus others	Inadequate symptom relief Depression, suicidal behaviour Continence, pressure ulcers Contractures
Leadership	Influencing, leading or managing multi-disciplinary teams	Managerial and leadership skills	Helping a team to maintain a common purpose, often involving conflicts between multiple lines of accountability
Advocacy, mentoring	Listening Advance care planning Family liaison Managing expectations	Assessment of capacity and understanding of legislation Communication techniques Negotiation	Conflict Inappropriate services Inappropriate treatments
Education	Education of patients and their significant others Education of team members	Teaching skills Communication skills	Dealing with prognostic issues with relatives Developing concept of functioning with patients & relatives Developing plans for post-acute and longer term rehabilitation
Enabling	Access equipment Arrange adaptations Coordinate therapy	Coordination Advocacy Consultation skills Techniques such as motivational interviewing	Loss of autonomy, loss of participation in chosen activities and roles Utilisation of enabling technology
Counselling	Understanding and supporting individuals and families in the context of specialist medical knowledge	Counselling skills Consultation skills Continuity of care Understanding of MDT working Understanding of family dynamics	Despair Isolation Loss of therapeutic relationships
Public health	Advising commissioners and trusts on disability- related issues	Community perspective Political awareness of influence of health service changes on PRM provision	Inequity of access to services, e.g. health screening for disabled people

Appendix I. Key roles	and skills of Physical & Re	habilitation Medicine ((PRM) specialists	(2, 20, 23)

MDT: multidisciplinary team.

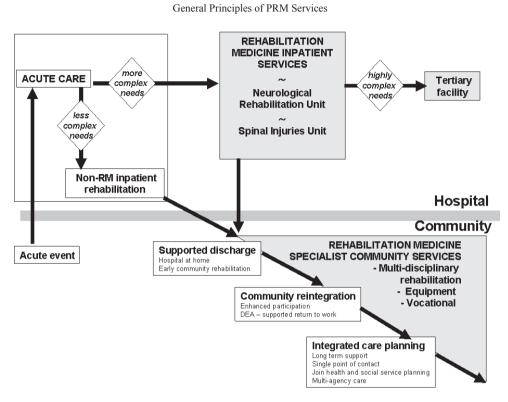
APPENDIX II. Clinical conditions served by Physical & Rehabilitation Medicine (PRM). PRM is a widely based specialty and its practice depends on the facilities available and the expertise/background of the professionals involved in service delivery. UEMS member states also have different requirements and the specialty field of competence has been described (2, 4, 6, 13). A brief overview of the areas of practice in PRM is given below.

Area of practice	Description
Neurological rehabilitation	PRM serves those with all forms of complex neurological disability, including spinal cord injury, whether sudden- onset, progressive, intermittent or stable.
Musculoskeletal rehabilitation	Includes physical medicine and musculoskeletal services for people with physical impairments usually affecting the spine and limbs and may support the surgical recovery period for these.
Amputee rehabilitation	Services for people with congenital or acquired limb deficiencies.
Cardiorespiratory rehabilitation	This is a distinct clinical activity in most UEMS member states. Services have been developed on the evidence that exercise therapies and good control of physiological parameters makes a significant impact on both life expectancy, activity and quality of life.
Others	There are several examples of the development of services for cancer survivors and people with gynaecological health conditions. These will be addressed at a future dates and are not within the remit of this paper.
Pain rehabilitation	All areas of practice include the management of pain. Pain rehabilitation services a specific activity in PRM practice.

The prevention and management of complications is a major role of PRM specialists in all of the above areas of practice that may arise from acute medical and surgical treatments for the underlying health conditions.

APPENDIX III. An example of a model of PRM practice in post-acute settings

Several models of practice exist, but exemplified below is one from the Royal College of Physicians of London report, "Rehabilitation Medicine, 2011 and Beyond" (2). The pathway from the acute setting to community rehabilitation, in the format of the "Slinky Model" below, depends on the role of the PRM service.



Similar, but specific, models exist for traumatic and acquired brain injury, stroke and other acquired brain injury, spinal cord injury, sudden onset neuromuscular disease, intermittent and progressive neuromuscular disease, rapidly progressive conditions and stable conditions. Their description is covered in more detail the Royal College of Physicians Working Party Report, "Rehabilitation Medicine, 2011 and Bevond" (2).

APPENDIX IV. British Society of Rehabilitation Medicine Standards of Practice (53)

- 1. Rehabilitation must be a 24-h process, with agreed goals and activities, which are followed through out-of hours by the nursing rehabilitation team
- 2. All major decision-making meetings, e.g. assessment, goal planning, case conferences, discharge planning should be undertaken by the interdisciplinary team, in conjunction with the individual, and their family and carers where appropriate
- 3. The individual and/or their family should:
- a. Be provided with appropriate, accessible and timely information to allow them to make/participate in decisions regarding their treatment and care
- b. Participate as actively as possible in agreeing and reviewing their rehabilitation goals, which should include both long- and short-term goals
- 4. There should be clearly defined systems for ensuring co-ordination of effort between the various different disciplines, which include:
 - a an agreed common set of goals which are reviewed at frequent intervals and the programme adjusted accordingly
 - b multi-disciplinary patient record system which includes recording of agreed outcome measures c a designated team member (e.g. key-worker, case manager)* responsible for
 - overseeing and co-ordinating the individual's programme
 - supporting the individual and communicating information to them and their family
 - acting as their 'advocate' in team discussions

* It is recognized that this role is time-consuming, and this is currently possible only in teams of sufficient critical mass to support this practice)

5. Discharge planning should begin as soon as possible during the rehabilitation programme

At an early designated stage in admission, a prediction should be made of the expected outcome of the programme and time scale, even though this may subsequently be reviewed

Programme planning should include an action plan to prepare for discharge, which should involve all relevant agencies including: Community healthcare and social service providers and purchasers

- Community nursing and care teams
- Housing, education, employment, insurers, voluntary services, etc. 6. People discharged from specialist in-patient services should have:
- a. A written report summarising their further requirements, and recommendations for on-going care to accompany the patient at discharge or follow within 24 h
- b. Access to continued therapy on an out-patient, day-case or domiciliary basis, and/or future re-access to inpatient services as appropriate to their clinical problem and circumstances
- c. Clear information about who to contact should further needs arise, e.g. for equipment review
- 7. Follow-up and longer term outcome evaluation. Contact should be made with the patient 12-18 months following discharge from a rehabilitation service, either by visit or phone:
 - a. At least one standardised outcome measure should be applied at discharge and at 12-18 months
 - b. An assessment should be made as to:
 - Whether gains made during rehabilitation have been maintained
 - Whether recommendations made at discharge were implemented, and whether there are other unmet needs
- c. People who have complex needs and are subject to annual integrated care planning review, should have this assessment as part of their annual review
- d. A brief summary of this contact, including any recommendation, should be sent to the GP or other appropriate agency

It is recognised that there are logistical challenges to this principle which include: Constraints on staff time - current caseload may consume all availability Large geographic area constrains travel, especially for regionally based services Itinerant population (especially brain injury), which can be difficult to trace